STRATEGIC DIAN 2022-24

UNIVERSITY OF





TABLE OF CONTENTS

OUR STORY SO FAR STRATEGIC INTENTIO VICE CHANCELLOR'S M COMMITTEE CHAIR'S N LIST OF UNITS MEMBERS OF THE S.P

GOAL 01: TO CREATE A HIGH QUALITY AND FLEXIBLE TEACHING AND LEARNING ENVIRONMENT

GOAL 02: TO DEVELOP FACULTY AND STAFF THE STRATEGY GOALS


GOAL 03: TO CREATE A MULTI-DISCIPLINARY RESEARCH CULTURE OF GLOBAL STANDING

GOAL 04: TO IMPROVE THE IMAGE OF THE UNIVERSITY BY WIDENING THE RANGE OF ECONOMIC AND SOCIAL ENGAGEMENTS

GOAL 05: TO DEVELOP AN EXCELLENT SYSTEM OF GOVERNANCE THROUGH THE EFFICIENT AND EFFECTIVE ADMINISTRATION AND FINANCIAL MANAGEMENT

	06 - 07
N & DIRECTION	08
MESSAGE	10
MESSAGE	11
	12
P.M.C	13

THE HIGHEST QUALITY
TO ATTAIN
OF THE UNIVERSITY



5



UNIVERSITY OF KELANIYA STRATEGIC PLAN 2022 - 24

STRATEGIC INTENTION & DIRECTION

Core Values

The values which the university recognizes as fundamental to its success are excellence underpinned by **integrity**, **collegiality** and **professionalism**. It is these values that help to make the University of Kelaniya distinctive and give it its enduring appeal.

Commitment to excellence

Excellence is only one of the defining features of the University of Kelaniya. Other values define the context within which and the means by which - the objectives will be pursued. Excellence being the core value is embedded in developing, teaching and learning, research, scholarship and service within the university. Converting knowledge into social and economic values contributes to the development of the country in collaboration with the private and government sector with a global perspective. This is achieved by inculcating excellence in all day-to-day operations in the university.

Societal responsibility

University of Kelaniya is entrusted with protecting the interests of all its stakeholders by delivering spirited, creative and contemporary graduates, by engaging in research with dominant economic and human values, and by protecting societal and national values and culture with an international perspective.

Professionalism

High standards of performance and behavior are expected of all our staff and students in making their contribution towards the common purpose.

Integrity


The University of Kelaniya conducts all its affairs in a transparent and ethical manner that reflects its high standards and demonstrates social and environmental consciousness.

Equity and justice

The university upholds equity and justice in dispensing its teaching, learning, research and community development

Academic freedom

The University provides freedom to conduct academic works without any interference.



MESSAGE FROM VICE CHANCELLOR

Strategic Plan 2022 – 2024

The University of Kelaniya is now one of the largest universities in Sri Lanka. Originating from a proud Sri Lankan heritage of higher education in the Humanities, the University has grown over six decades to broaden its reach in the fields of Science, Social Sciences, Medicine, Commerce & Management Studies, as well as Computing & Technology.

This Strategic Plan looks ahead to the three-year period commencing 2022 to articulate our vision for growth and development as a national institution that provides high-quality undergraduate and postgraduate education while engaging in research that has national and international impact. We also seek to widen our engagement with society in other ways and to run our University in an increasingly efficient and productive manner, especially in the context of changes brought about by the COVID19 pandemic. It is our intention that this Strategic Plan forms the means by which the University of Kelaniya communicates this vision to all our stakeholders, both internal and external. At the same time, it will form the base on which our detailed, annual Plans of Action for the years 2022, 2023, and 2024 are formulated.

I thank Dr. M. M. M. Shamil, the Chairman of the University's Strategic Planning Committee, and his Committee members for the tremendous effort that they have put into producing this new, streamlined Strategic Plan 2022 – 2024.

> SENIOR PROFESSOR NILANTHI DE SILVA VICE CHANCELLOR -UNIVERSITY OF KELANIYA

MESSAGE FROM CHAIRMAN Strategic Plan 2022 – 2024

The preparation of the strategic plan at the University of Kelaniya had begun before 2010 and continues to evolve. Currently, the strategic plan preparation in the university is a formal annual task involving the faculties and their respective departments, centres and units. The responsibility of preparing the strategic plan lies with the respective head of the unit (i.e. Dean, Head, Director, Coordinator). As for the faculties, facultylevel strategic plan coordinators have been appointed to prepare the strategic plan. Overall responsibility to collate and finalize the strategic plan is with the Research and Publications Division of the university.

The establishment of a new faculty and several centres and units have expanded the strategic plan preparation in the university after 2015. As a result, the volume of work involving preparing the strategic plan has significantly increased. Furthermore, the strategic plan documents prepared for previous years have also expanded with the addition and expansion of activities in the university. h5IF \$PSQPSBUF 1MBOh BT UIF TUSBUFHJD QMBO XBT QSFWJPVTMZ LOPXO, XBT QSFQBSFE GPS 5 ZFBST, BOE SFWJTFE BOOVBMMZ. The institutional review (IR) report of the University of Kelaniya issued in 2015 identified several strengths of the strategic plan preparation. The report also highlighted that "the current corporate plan (2014-2018) is too large and difficult for reference due to its bulkiness. Therefore, it is recommended to make it more user friendly."

The preparation of the current strategic plan (2022-2024) was undertaken during the height of the Covid-19 pandemic in Sri Lanka. In a broader sense, the pandemic has shaped our perspectives and views in many ways and we at the university are attempting to look at "Higher-Ed for 2030 and Beyond." In light of the IR feedback and the opportunities and changes brought about by the pandemic, we have decided to prepare the strategic plan for shorter cycles (for 3-year periods) and focus on the implementation of the tasks mentioned in the action plan to achieve the strategic goals of the university. Accordingly, this strategic plan is prepared for the 2022-2024 cycle.

DR. M. M. M. SHAMIL CHAIRMAN - STRATEGIC PLAN MONITORING COMMITTEE - UNIVERSITY OF KELANIYA

LIST OF UNITS

- 1 Arts Council
- 2 Career Guidance Unit
- 3 Centre for Distance and Continuing Education
- 4 Centre for Gender Studies
- 5 Centre for Heritage Studies
- 6 Centre for International Affairs
- 7 Centre for Sustainability Solutions
- 8 Centre of Excellence for Strategic Brand Identify Development
- 9 Chronic Kidney Disease of unknown Etiology Information and **Research Centre**
- 10 Communication & Media Unit
- 11 Coordinating Centre for Students with Disability
- 12 Department of Physical Education
- 13 Faculty of Commerce and Management Studies
- 14 Faculty of Computing and Technology
- 15 Faculty of Graduate Studies
- 16 Faculty of Humanities
- 17 Faculty of Medicine
- 18 Faculty of Science
- 19 Faculty of Social Sciences
- 20 Floriculture Research Centre
- 21 General Administration
- 22 Information and Communication Technology Centre
- 23 Kalana Mithuru Sewana
- 24 Library
- 25 Medical Centre
- 26 National E-Learning Resource Centre
- 27 \$FOUSF GPS Quality Assurance
- 28 Research Council
- 29 Samkathana Research Centre
- 30 Staff Development Centre
- 31 Technology & Innovation Support Centre-University Business Linkage
- 32 University Statistics and Data Monitoring Unit



MEMBERS OF THE STRATEGIC PLAN MONITORING COMMITTEE

Chairman of the Committee - Dr. M M M Shamil

Assistant to the Chairman - Mr. NLC Silva

Faculty Coordinators of Strategic Plan Monitoring Committee

Faculty of Commerce and Management Studies Faculty of Computing and Technology Faculty of Graduate Studies Faculty of Humanities Faculty of Medicine Faculty of Science Faculty of Social Sciences

Centres, Units and Divisions Coordinators of Strategic Plan Monitoring Committee

Arts Council Career Guidance Unit Centre for Distance and Continuing Education Centre for Gender Studies Centre for Heritage Studies Centre for International Affairs Centre for Sustainability Solutions Centre for Brand Image Development Communication & Media Unit Coordinating Centre for Students with Disability Department of Physical Education Information and Communication Technology Centre Kalana Mithuru Sewana Library Medical Centre **Research Council** Samkathana Research Centre Staff Development Centre Technology & Innovation Support Centre University Statistics and Data Monitoring Unit

General Administrative Divisions

Registrar, Bursar, Librarian, All Deans of the Faculties, All Heads of the Departments, All Heads of Administrative Divisions

Compilied by Ms. D G A D Gamage

Secretary - Ms. I S A S Pothuhera

-	Ms. D A G P K Gayathree
-	Dr. Devindri Perera
-	Mr. K B S L Wijerathne
-	Dr. H S M M Jayawardhane
-	Prof. M N Chandratilake
-	Dr. D A Daranagama
-	Prof. H M Nawarathne Banda

-	Senior Prof. Patrick Ratnayake
-	Prof. Dilkushi Wettewa
-	Ven. Dr. D Dhammadassi Thero
-	Dr. E A D A Edirisinghe
-	Dr. Mangala Katugampola
-	Prof. K L K N C Premawardhena
-	Dr. Rangika Bandara
-	Dr. D M R Dissanayke
-	Mr. R S G Rajapaksha
-	Ms. Dumini de Silva
-	Mr. G G U Saman Kumara
-	Dr. R Wickramarachchi
-	Ms. C B Wijesundara
-	Ms. A S Rubasinghe
-	Dr. R M C S Rathnayake
-	Prof. N A K P J Senevaratne
-	Prof. Asoka de Zoysa
-	Dr. P K S Godamunna
-	Dr. M P Deeyamulla
-	Dr. K M L M M Gunarathne
-	Ms. U A G W Weerarathne
-	Ms. D P Tarangani
-	Ms. S C Wickramanayake

TO CREATE A HIGH QUALITY AND FLEXIBLE TEACHING AND LEARNING ENVIRONMENT

OBJECTIVES

1	To provide students with high quality edu
2	To enhance the accessibility of the univer students with special needs and those fro
3	To FOIBODF the employability of graduates
4	To develop relationships with employers employment.
5	To create and maintain a culture that supprograms.
6	To promote health and well-being of stud
7	To enhance international opportunities for
8	To improve infrastructure facilities.

GOAL ONE

ucational programs.

rsity to a diverse student population, including om other countries.

es from the university.

s to help graduates achieve gainful and timely

pports teaching excellence in all study

dents.

for student learning.

UNIVERSITY OF KELANIYA STRATECIC PLAN 2022 - 24

GOAL ONE STRATEGY TABLE

GOAL ONE KEY PERFORMANCE INDICATOR SUMMARY

STRATEGY		Estimation (Rs. 000)			
STRATEGY	2022	2023	2024		
Introduce and conduct innovative, quality and attractive study programs.	1419230	1070085	1437770		
Revise the existing curricula to meet national and international needs.	17354	16465	12555		
Encourage lifelong learning in order to enable students and graduates to realize their full potential.	15815	11240	12475		
Provide more opportunities for the development of students' soft skills.	29427	16245	15390		
Provide opportunities for students to get practical experience in the industry, where applicable.	37450	33345	24615		
Conduct an annual, comprehensive assessment of the quality of teaching in each faculty and convey results to staff.	32735	54435	55045		
Provide students with more opportunities to participate in sports, clubs and societies, together with opportunities for leadership and formal recognition of their extra-curricula activities.	416935	137690	192830		
Strengthen personal support for students.	770	970	1270		
Provide more medical care services for the improvement of student's heath.	10500	5450	6650		
Provide exchange/link programs with international higher educational institutions.	35550	26650	28400		
Enhance the physical infrastructure to increase capacity, quality and sustainability of teaching and learning environment.	1831851	1085150	981215		
Increasing virtual visibility.	100	100	100		
Improve entrepreneurial skills of students.	566	566	720		
Facilitate Higher-Ed 2030 and beyond.	100000	100000	100000		

KPI	2022	2023	2024
Percentage of students who complete the degree within prescribed time period - Internal	77%	85%	91%
Percentage of students who complete the degree within prescribed time period - External	69%	57%	65%
Number of PhD, DBA, MPhil programs offered through FGS.	02	04	08
Number of Employability enhancement programs conducted by Career Guidance Unit	21	08	16
Number of New Business Development Funds Granted	01	02	06
Proportion of students in work/or further study 6 months after graduating	78%	82%	87%
Percentage of satisfaction of the students on quality of teaching	67%	76%	84%
Proportion of students who participate in sport activities	30%	35%	40%
Proportion of students who participate in aesthetic activities	65%	66%	69%
Number of programs conducted by Kalana Mithuru Sewana	03	03	04
Student satisfaction on activities conducted by Coordinating Centre for Students with Disability	80%	85%	90%
Number of assistive devices made available to students with disabilities (e.g. Braille writers, audio-recorders, hearing aids, magnifiers, etc.)	25	16	20
Number of exchange /link programs for students:	03	03	04
- International : domestic students' ratio	7%	8%	10%
- International students' satisfaction with regard to the experienced gained	84%	86%	88%
Student satisfaction with regard to:			
- Library facilities	64%	69%	76%
- Welfare facilities	60%	67%	73%
- IT facilities	60%	67%	72%
- Medical facilities	65%	71%	77%

TO DEVELOP THE HIGHEST QUALITY FACULTY AND STAFF TO ATTAIN THE STRATEGY GOALS OF THE UNIVERSITY



OBJECTIVES

1	To develop and implement a Iuman Sesour
2	To recruit and retain the highest quality staff.
3	To create a safe and healthy work enviror
4	To FOIBODF PQQPSUVOJUJFT GPS DBSFFS EFWFM categories of staff to obtain relevant acad





rce QMBO in the university.

y academic, administrative and non-academic

nment for all employees of the university.

MPQNFOU JODMVEJOH GJOBODJBM TVQQPSU for all demic or professional qualifications.

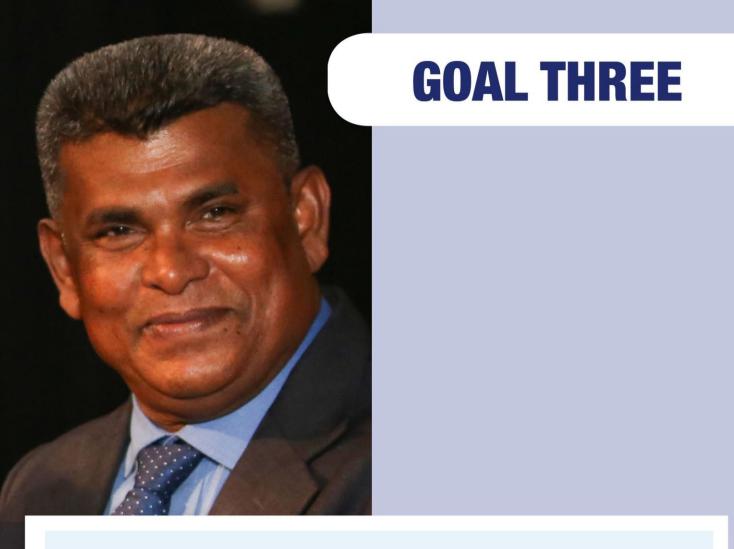
UNIVERSITY OF KELANIYA STRATECIC PLAN 2022 - 24

GOAL TWO STRATEGY TABLE

CTRATECY	Estim	Estimation (Rs. 000)	. 000)
STRATEGY	2022	2023	2024
Assess current and future recruitment needs for each department.	43910	44260	35760
Establish a succession plan for key positions within each department.	3300	3350	3400
Establish a performance appraisal system for all staff members and recognize outstanding performance	2500	2000	2000
Identify proper mechanisms to enhance job rotation, job enlargement and job enrichment of employees within the university.	50	50	50
Introduce a grievance handling unit.	7320	7620	7820
Provide more opportunities for university community to maintain their physical and mental health.	5170	4625	5405
Provide support/training programs for probationary academic staff.	17535	8915	9835
Provide support/training programs for administrative officers and other related staff.	7035	7245	7970
Increase opportunities for professional/academic development of staff.	43860	55290	58915

GOAL TWO KEY PERFORMANCE INDICATOR SUMMARY

KPI	2022	2023	2024
Number and Percentage of PhD holders	46%	46%	49%
Number and Percentage of Professors	24%	26%	29%
Academic Staff to student ratio	21:1	21:1	20:1
Doctorate to bachelor's ratio	40%	50%	60%
Number of programs providing support for the academic staff	05	04	05
Number of programs providing support for the administrative and non-academic staff	04	04	05
Level of satisfaction the participants towards the programs organized by Staff Development Unit	80%	85%	95%
Number of faculty carrying out national or international roles/tasks	19	20	21
Number of link programs (local/international) for academic / administrative officers and other staff	01	02	03
Number of memorandum of understandings (MOUs) signed with the professional bodies	02	03	05
Number of student and staff mobility programs	30	32	35



TO CREATE A MULTI-DISCIPLINARY RESEARCH CULTURE OF GLOBAL STANDING

VICE-CHANCELLOR'S AWARDS 2019

TOP 10 RESEARCHERS IN THE UNIVERSITY OF KELANIYA

Prof. K.T.A.A. Kasturiratne

UNIVERSITY OF KELANIYA SRI LANKA

19 19 10

OBJECTIVES

1	Develop a research culture in the univer research projects.
2	To improve the university rank in world
3	Increase publications in local and intern
4	Increase interdisciplinary and multidisc
5	Strengthen the University e-library syste
6	Promote public-private partnership in re commercialization of new products.

rsity by increasing the university funded

l university rankings.

national refereed/indexed academic journals.

ciplinary research.

em.

research and in development and

UNIVERSITY OF KELANIYA STRATEGIC PLAN 2022 - 24

GOAL THREE STRATEGY TABLE

GOAL THREE KEY PERFORMANCE INDICATOR SUMMARY

STRATEGY		Estimation (Rs. 000)			
		2023	2024		
Develop the university's research profile to be of national and international importance.	74820	79120	92615		
Support academic staff who applied for and obtain research grants from national and international funding agencies.	1000	1000	1000		
Recognize and reward academic staff engaged in outstanding research of international standard.	111750	64700	67400		
Attract and retain high quality researchers and research students.	8200	7750	7750		
Facilitate national and international collaborations.	50650	35325	33050		
Make the university's research findings available to the wider community.	3600	2750	2550		
Increase facilities for research activities.	8550	30800	30850		
Recognize and promote industrial research culture.	21400	16100	16250		
Recognize and promote the research activities which progress on a commercial path.	1500	2500	4000		

ΚΡΙ	2022	2023	2024
Number of grants provided for academic staff to facilitate research	20	20	25
By Research Council	02	04	06
- Sabbatical leave research fellowships	04	07	10
- Innovative pilot research grants	05	08	11
- Foreign travel grants	10	09	09
- Registration fees for local symposia	06	09	12
- Funding for publication charges	04	06	06
Number of Awards funded by the Research Council	02	03	04
- Senate Awards and Cash Prizes	300	370	440
- Vice Chancellor's Awards (Research Related)	46	48	50
- Recognition of Presidential awards	02	04	06
Number of Research Conferences / Symposia funded by the Research Council	11	14	17
- University Level	01	01	01
- Faculty level	07	07	07
- Department Level	09	12	15
- Centers/Units (Department Level)	02	03	04
World rank (QS Ranking-Asia)	451-500	451-500	400-45
Number of Workshops, Lectures, Conferences, Seminars & Symposiums on Heritage	09	12	15
Number of articles published in journals from the research grant supported by the Research Council.	09	16	27
Number of collaborative research projects	02	04	05
Number of staff having google scholar h-index (The status of h- index value vary with Faculties/disciplines according to UGC circular 2018/05)	100	110	115
Number of conference papers	505	610	715
Number of Research development activities undertaken by faculties & university	13	16	21

TO IMPROVE THE IMAGE OF THE UNIVERSITY BY WIDENING THE RANGE OF ECONOMIC AND SOCIAL ENGAGEMENTS

OBJECTIVES

1	To increase the number of consultancy the community.
2	To increase the number of supportive se
3	To increase the links with professional b stakeholders.
4	To increase Social Responsibility Activi
5	To improve the image of the university.
6	To increase awareness of the study prog
7	To enhance the social and intercultural
8	To strengthen activities to promote sus



services / projects provided by the university to

ervices for national development.

bodies, industry, social organizations and other

ities.

grams offered by the university.

harmony.

stainable development.

UNIVERSITY OF KELANIYA STRATEGIC PLAN 2022 - 24

GOAL FOUR STRATEGY TABLE

GOAL FOUR KEY PERFORMANCE INDICATOR SUMMARY

STRATECY	Estimation (Rs. 000)			
STRATEGY		2023	2024	
Establish innovation centre and business incubation centre.	37400	25950	26100	
Strengthen University-Industry cells to promote consultancies and testing services.	202635	188495	184550	
Participate in national planning activities and national examinations.	1900	1900	2500	
Build strategic partnerships with reputed professional bodies and social organizations in the country.	14600	9225	9575	
Develop a positive image about the university via university social responsibility (USR) and public relation activities.	13279	13623	15253	
Introduce a brand guideline to the university.	15045	7350	9500	
Promote cohesion among different ethnic and religious communities within the university.	5705	4460	4910	
Promote gender equity and equality.	650	0	0	
Enhance cultural, religious, recreational activities in the university.	100	100	100	
Strengthen Alumni Associations in the university.	1060	160	920	
To strengthen activities that promote sustainable development activities in the university and at national level	7200	1400	1300	
Building a university product pipeline with a valuable patent portfolio of high commercial potential.	900	1100	1600	
Increasing the external visibility of university innovation and expand the industry network.	450	450	600	
Provide innovation, incubation, technology and entrepreneurship related support services	0	5000	0	
Establishing a startup funding scheme available through investors and others.	1000	1000	2000	

KPI	2022	2023	2024
Number of inventions/ innovations	05	06	09
Number of patents applied	10	08	12
Number of support programs proposed to promote Innovation	04	05	08
Number of commercialized products	03	03	04
Number of consultancies and testing services	13	15	21
Number of programmes conducted in collaboration with professional bodies and industry	09	13	16
Number of public lectures delivered (seminars, workshops, awareness programmes to the outsiders)	8.5	19	30
Number of articles/other publications and media programs coordinated	55	90	120
Number of image building activities	03	04	05
Number of corporation related activities	01	03	04
Number of posts on social media regarding CSR activities	04	10	10
Number of proposals to be sponsored for departmental image building activities	01	03	04
Student Satisfaction in gender related activities	2	2	3

TO DEVELOP AN EXCELLENT SYSTEM OF GOVERNANCE THROUGH THE EFFICIENT AND EFFECTIVE ADMINISTRATION AND FINANCIAL MANAGEMENT

OBJECTIVES

I	To streamline university administrative p
2	To incorporate modern technology to en
3	To develop a Financial Administration Sy

3 To develop a Financial Administration System which is timely, responsive and accurate, while assuring the integrity and promoting accountability in order to optimize utilization of resources.





practices and processes.

nhance the efficiency of the administration.

UNIVERSITY OF KELANIYA STRATEGIC PLAN 2022 - 24

31

GOAL FIVE STRATEGY TABLE

GOAL FIVE KEY PERFORMANCE INDICATOR SUMMARY

STRATEGY	Estimation (Rs. 000)		
STRATEGY	2022	2023	2024
Improve infrastructure facilities and maintenance service to provide a conducive working environment for all employees.	61990	41705	32680
Evaluate current systems (systems audit) and improve them.	1050	200	200
Introduce a fully computerized and integrated MIS system for all the administrative divisions of the university.	62200	27275	27230
Streamline the process of budgeting.	0	0	0
Streamline the process of administering scholarship fund and external research grants.	500	500	500
Streamline the process of financial administration of fee-levying courses offered by the university.	0	0	0
Maximum utilization of funds received to the university.	0	0	0
Establishing and reviewing the university IP policy documents	250	250	250

КРІ	2022	2023	2024
Staff satisfaction with Infrastructure development	54%	61%	68%
Number of computer-based programmes developed	04	06	18
Staff satisfaction with the ICT based working environment	10%	33%	57%
Percentage of utilization of budgetary allocations	40%	60%	80%
Percentage increase of institutional income	35%	37%	40%